#### **Claim Form**

#### DuraPro<sup>™</sup> Toilet Connectors With Plastic Coupling Nut

# ATTENTION TO THOSE WHO POSSESS OR SUFFERED DAMAGE FROM A DURAPROTM TOILET CONNECTOR:

Use this Claim Form if you own or owned, or lease or leased, a residence or other structure located in the United States containing a DuraPro<sup>TM</sup> Toilet Connector with a plastic Coupling Nut, or if you otherwise suffer or have suffered Property Damage and/or paid to repair Property Damage caused by the failure of the plastic Coupling Nut on a DuraPro<sup>TM</sup> Toilet Connector. The plastic Coupling Nuts that are covered by this settlement are on the DuraPro<sup>TM</sup> Toilet Connectors with plastic Coupling Nuts that have either: (i) a six-ribbed design, and the words "Hand Tight Only" or "Hand Tighten Only" are not printed on the bottom of the Coupling Nut; or (ii) a bi-wing design, and the words "Hand Tight Only" or "Hand Tighten Only" are not printed on the bottom of the Coupling Nut, but the letters "EL" and "NSF61-9" along with a UPC shield are included on the ferrule of the Toilet Connector.

Persons and entities, including their insurers, that fall within this above definition are eligible to submit a claim.

You must complete and submit this Claim Form postmarked on or before two years after Final Approval Order if you are seeking the Replacement Remedy, or four years after Final Approval Order if you are seeking the Property Damage Remedy under the settlement.

To determine whether you are a class member eligible to make a claim, or for more information regarding the class action settlement or the claims process, visit www.DuraProToiletConnectorSettlement.com.

Please refer to the website and the settlement documents for a detailed explanation of the supporting documentation that you will need to submit with your claim. If you need more space for your responses, please attach additional sheets.

If you have any questions regarding this Claim Form or recovery under the settlement, you can call the Claims Administrator at 1-855-349-6393 and your questions will be answered at no cost to you, or you can access www.DuraProToiletConnectorSettlement.com.

Mail the completed Claim Form and all required supporting documentation to:

Ajose v. Interline Claims Administrator PO Box 2876 Portland, OR 97208-2876



# I. CLAIMANT INFORMATION

Please check the applicable box:
Business Individual
First Name: MI: Last Name:
Business Name:
Social Security Number: Tax Identification Number:
OR
Current Mailing Address:
City: State: ZIP Code:
Daytime Phone Number: Evening Phone Number:
Cellular Phone Number: Fax Number:
Email:
Please check the applicable box. Are you a:
Homeowner
Tenant
Insurer
Owner of Commercial Property
Other:
Is this the only claim you have ever made under this settlement? $\Box$ Yes $\Box$ No
If you have submitted more than one claim under this settlement, how many have you made?
Do you consent to receiving correspondence via email? Yes No

# II. DESCRIPTION OF PROPERTY WHERE THE DURAPRO<sup>™</sup> TOILET CONNECTOR IS/WAS LOCATED AND, IF DIFFERENT, WHERE ANY PROPERTY DAMAGES OCCURRED

#### A. Property Address Where the DuraPro<sup>TM</sup> Toilet Connector Is/Was Located

Pro	pert	y Ao	ddre	ss:																			
City	y:												Stat	e:	ZIP	Coc	le:						

## B. Address Where Property Damage Occurred (if Different from Above)

Proj	perty	y Ac	ldre	ss:																			
City	y:												Stat	e:	ZIP	Coc	le:						

#### C. Insurers

If you are an insurer making a subrogation claim for amounts you paid due to the failure of a plastic Coupling Nut on a DuraPro<sup>TM</sup> Toilet Connector at the properties of others, in addition to answering II. A and II. B above, please also identify below the name and contact information of your insured for whom you paid a claim. (You must also provide documentation of payment in order for your claim to be complete):

Payee Information:

First Name:	MI: Last Name:												
Business Name:													
Surrent Mailing Address:													
City:	State: ZIP Code:												
Daytime Phone Number: E	vening Phone Number:												
Cellular Phone Number: F	ax Number:												
Email:													

## **III. IDENTIFICATION OF DURAPRO™ TOILET CONNECTORS WITH A PLASTIC COUPLING NUT**

## A. Description of DuraPro<sup>™</sup> Toilet Connectors with a Plastic Coupling Nut

Do not submit a claim unless you have or had an eligible DuraPro<sup>™</sup> Toilet Connector with a plastic Coupling Nut in your property or you otherwise suffered Property Damage from the failure of a Coupling Nut on a DuraPro<sup>™</sup> Toilet Connector. You can access photos and a description of the eligible Toilet Connectors at www.DuraProToiletConnectorSettlement.com.



# PROOF OF AN ELIGIBLE DURAPRO<sup>TM</sup> TOILET CONNECTOR

How did you determine that your residence or other structure contains (or contained) a DuraPro<sup>™</sup> Toilet Connector with a plastic Coupling Nut, or that you otherwise suffered damages as a result of a DuraPro<sup>™</sup> Toilet Connector with a plastic Coupling Nut, covered by the settlement? (Check all that apply.)

Inspection of the connector
Connector packaging or label
Purchase records
Other (please identify):

**Evidence and Supporting Documentation Required:** Please refer to paragraph 118 of the Settlement Agreement, which can be found on www.DuraProToiletConnectorSettlement.com. That paragraph describes in detail the types of evidence and other supporting documentation that <u>must</u> be submitted to the Claims Administrator, along with this Claims Form, to determine whether your claim is eligible and, if you are seeking a Property Damage Remedy, the amount of property damage you suffered. Without this evidence and supporting documentation, your claim may be denied or the amount of recovery limited.

## NUMBER OF DURAPRO™ TOILET CONNECTORS

How many DuraPro<sup>TM</sup> Toilet Connectors with a plastic Coupling Nut are (or were) installed in your residence or other structure?

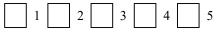


## **IV. REPLACEMENT REMEDY**

Please fill out this section if you are making a claim for the replacement of a DuraPro<sup>™</sup> Toilet Connector with a plastic Coupling Nut.

1. How many DuraPro<sup>TM</sup> Toilet Connectors with a plastic Coupling Nut did you replace?

2. How many DuraPro<sup>™</sup> Toilet Connectors with a plastic Coupling Nut are you seeking reimbursement for replacing? (NOTE: the maximum is five [5] per residence or other structure.)



**Enclosures Required:** For each replacement remedy sought, please include evidence that your residence or other structure contained these eligible DuraPro<sup>TM</sup> Toilet Connectors with a plastic Coupling Nut. You must submit proof such as: (i) the Toilet Connectors and Coupling Nut for which you seek reimbursement; (ii) a photograph of the Toilet Connectors and Coupling Nuts showing any labels affixed to the Toilet Connector; or (iii) other satisfactory proof. Also, please include a receipt for each replacement toilet connector purchased. (NOTE: The replacement connector does NOT need to be a DuraPro<sup>TM</sup> Toilet Connector.)

#### V. PROPERTY DAMAGE REMEDY

Please fill out this section if you are making a claim to recover for payments you made to repair property damage caused by the failure of a plastic Coupling Nut on a DuraPro<sup>TM</sup> Toilet Connector.

#### A. Description of Loss

1. Identify the date of failure of the plastic Coupling Nut on a DuraPro<sup>™</sup> Toilet Connector:

	_			_			
MM		D	D		YY	YY	

2. How many DuraPro<sup>™</sup> Toilet Connectors with a plastic Coupling Nut do you allege failed?



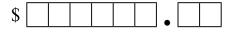
**Enclosures Required:** Please include any combination of the following: the Toilet Connector with the failed Coupling Nut, all available labels and packaging, photographs of the Toilet Connector with the failed Coupling Nut, or any purchase receipts for the Toilet Connector.

- 3. Have you replaced the DuraPro<sup>™</sup> Toilet Connectors containing a plastic Coupling Nut that you allege failed?
  - ] Yes 🗌 No
- 4. Have you repaired any alleged damage to your property as a result of the failure?

Yes	] No
-----	------

If yes, describe the repairs:

5. For any work described above, please state the amount paid out-of-pocket by you. (NOTE: If you are an individual or entity that has recovered from your insurance company, you are only entitled to seek recovery of your uninsured loss, such as your deductible and any other amounts NOT covered by insurance.)



**Enclosure Required:** Please include all proofs of payment for repair of property damage caused by the failure of a plastic Coupling Nut on a DuraPro<sup>TM</sup> Toilet Connector.

## **B.** Claim History

Have you ever submitted a claim for the failure of a plastic Coupling Nut on a DuraPro<sup>™</sup>?

Yes No

If yes, answer the following:

•	How many	prior clai	ms have you	ı made rela	ting to you	r DuraPro™	Toilet Con	nector(s)?

If yes, please attach a copy of the Release, Settlement Agreement, or Judgment.


06-CA7610 U8766 v.04 06.13.2018

# VII. ADDITIONAL INFORMATION

If you have any additional information that you would like the Claim Administrator to consider in evaluating your claim, please attach that information as a separate document.

# VIII. CERTIFICATION

All the information that I/we supplied in this Claim Form is true and correct to the best of my/our knowledge and belief and this document is signed under penalties of perjury.



THIS FORM WILL BE USED BY THE FIRM ADMINISTERING THIS SETTLEMENT TO DETERMINE YOUR ELIGIBILITY TO RECOVER UNDER THIS SETTLEMENT AND TO DETERMINE THE VALUE, IF ANY, OF YOUR SETTLEMENT RECOVERY.

